



Visual Literacy

Visual literacy is the ability to decode, interpret, create, question, challenge and evaluate texts that communicate with visual images as well as, or rather than, words



Visual Literacy


"Visual images are never innocent or neutral reflections of reality...they represent for us: that is, they offer not a mirror of the world but an interpretation of it" (Midalia 1999).



Analysis of Visual Techniques


In the School Certificate you will be expected to be able to analyse the visual techniques used in a range of texts such as:

- Posters and photographs
- Advertisements
- Pamphlets



Analysis of Visual Techniques

- The key word is HOW! When you see 'how' you are being asked to refer to techniques.
- Describe the visual feature
- Name the visual technique
- Discuss the meaning conveyed.



Subjective Frame

Personal Response:

How do I respond to this image?


- 1. What do you feel?
- 2. What does it remind you of?
- 3. What is the composer conveying in this image about the subject and the times?



Structural Frame

Techniques: How does the image make meaning?

- Framing or Composition
- 2. Salience
- 3. Gaze
- 4. Vectors
- 5. Demand and Offer
- 6. Angles
- 7. Shot
- 8. Colour and lighting
- 9. Contrast
- 10.Symbolism and icons



Cultural Frame

Context: How would this image have been received, and how does it reflect its times?

- 1. Historical: When and where?
- 2. Cultural:
- 3. Political
- 4. Social
- 5. Responder's context
- 6. Impact on Meaning?



Critical Frame

Representation:


How could this image be read?

- 1.Gaps and silences
- 2.Manipulation of image
- 3. Positioning of responder



Composition

- Layout
- Mise-en-scene: What is placed deliberately in the frame
- Rule of thirds: Top third of frame empowered.
- Background:
- contextualised background is one which provides a place, time or setting for the viewers
- non-contextualised
 background is one which can
 be saturated colour and
 provides less contextual
 information for viewers




Framing: Shots

- Close up shot: Head and shoulders
- Mid or medium shot: Upper part of a person's body
- Long distance shot: Full person showing long distance or depth
- God's or Bird's eye view:
 From a great distance
 looking down)
- Two-point shot: Two people in the frame with minimal white space



Perspective: Camera Angle

- High angle: Angled up - can show dominance
- Low angle: Angled down can show submission
- Eye level
- Canting: Tilted left or right on the axis




Body Language

- Facial expression
- Gestures
- Posture
- Position of body or hands
- Proximity to others proxemics



Reading Paths

- Salience: The dominant image that draws our attention
- Vectors: The lines that draw us towards a particular image
- Gaze Demand: The eyes of the image demand out attention
- Gaze Offer: The person in the frame could be looking beyond the frame.



Text

- Bold
- Font
- Size
- Placement
- Colour

•thers cleg

ours doesn't



Other vacuums begin to clog and lose suction as you use them. A Dyson never does.


No clogging. No loss of suction.

dyson.com

Colour


- Symbolism: red = passion; blue = peace and tranquillity; black = death or fear
- Monochromatic: Black and white
- Saturation: The colour could be bleached out

 open aperture of the camera lens so too much light floods in.
- Chiaroscuro: Dramatic use of light and dark shadows.



Cartoons

- **Allusions:** References to other texts and well known images
- **Parody:** An imitative work designed to mock, comment on, or trivialise an original work
- **Caricatures:** a deliberate distortion and unflattering emphasis on a person's physical appearance
- Icons/Symbolism: Well known symbols
- Analogy: Placing two unlike objects together
- **Zoomorphism**: Giving animals human qualities
- **Visual Metaphors**
- Text:
- Hyperbole: Exaggeration
- Sarcasm and irony
- Tone



Much obliged Munch





- Explain the message of the cartoon?
 (2 marks)
- 2. Describe the meaning of Gaddafi's body language? (1 mark)
- 3. How has the cartoonist commented on Australia's migration policy? (3 marks)



Questions

- 1. Explain **how** text has been used to convey a message about saving water. (3 marks)
- 2. How has the advertiser used placement and colour to reinforce this message? (2 marks)
- 3. How does the advertisement appeal to you personally? (3 marks)





1.Why and how has humour been used in this advertisement? (6 marks)





- 1. Explain the message of the image. (1 mark)
- 2. How has framing been used to convey the message? (2marks)
- 3. Analyse how symbolism and colour have been used to reinforce this message. (3 marks)





- 1. What is one idea about relationships conveyed in text one? (1 mark)
- 2. How are visual features used to convey this idea in the text? (2 marks)
- 3. How does the written text "Welcome" contribute to your understanding of this text? (2 marks)





- 1. How has parody been used in this image? (2 marks)
- 2. Identify three visual techniques that have been used to convey how Snow White and Prince Charming feel about the situation they are in? (4 marks)
- 3. How do respond personally to this image? (2 marks)

Resources

- Film Techniques: http://users.aber.ac.uk/dgc/gramtv.html
- Film Techniques:http://www.psu.edu/dept/inart10 110/inart1O/
- http://portals.studentnet.edu.au/literacy/mini sites/sceggsdarlinghurstrevised/vliteracy/mea ning.htm